

Integrated Manufacturing System

- Welding solutions for Industry 4.0

Tuomo Ruuska, M.Sc.(Eng) Director, Heavy Equipment Segment Sales and Development

Pemamek Oy

THE WELDING AUTOMATION COMPANY.



Content

- 1. Brief company introduction
- 2. System Architecture
- 2.2 Offline Weld Path creation and SCAN
- 2.3 FMS/Line Manager
- 2.4 Machinery
- 2.5 Data Collector
- 2.6 Reporting
- 3.0 Stand alone manufacturing cells

Pema WELDING AUTOMATION

PEMAMEK



Pemamek Ltd, founded in 1970, is a Finnish family-owned company specialized in designing and manufacturing welding and production automation solutions.



YEARS OF EXCELLENCE





Copyright 2021 © Pemamek Oy Ltd.

is confidential and can neither be copied nor communicated to any third person without written consent of Pemamek Oy Ltd. is document is subject to prior written permission of Pemamek Oy Ltd. Title to this document belongs to Pemamek Oy Ltd



EMPLOYEES

90%

EXPORT

Worldwide technology partners:



THE WELDING AUTOMATION COMPANY.

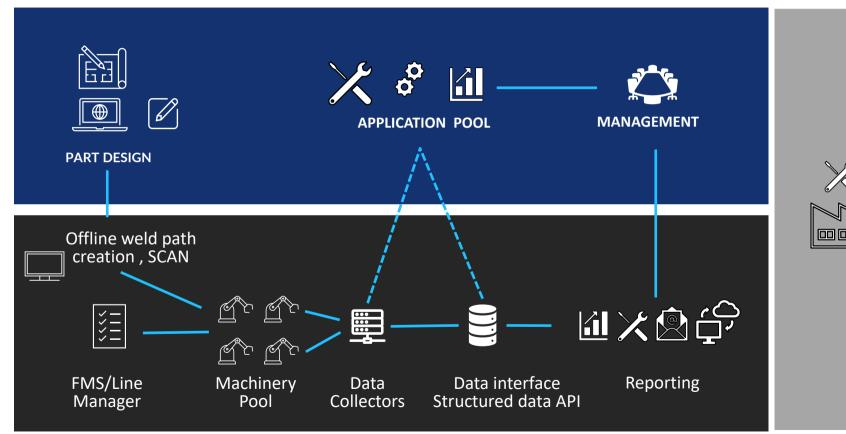
INTEGRATED MANUFACTURING SYSTEM - INDUSTRY 4.0 IN ROBOTIC WELDING SOLUTIONS





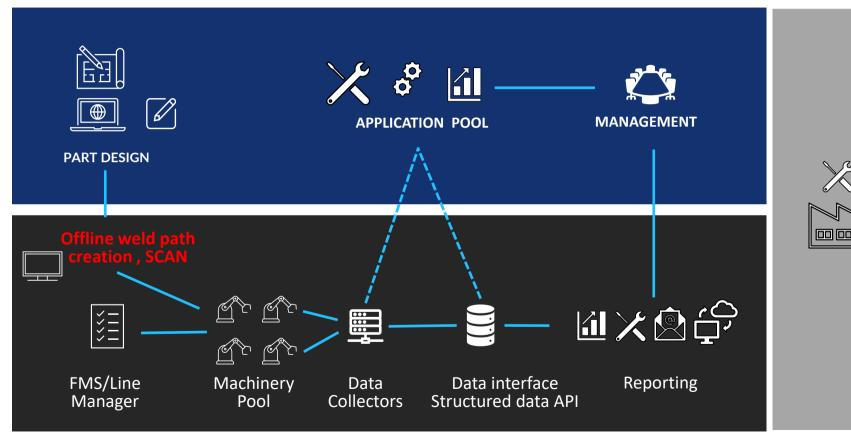






Copyright 2021 © Pemamek Oy Ltd.



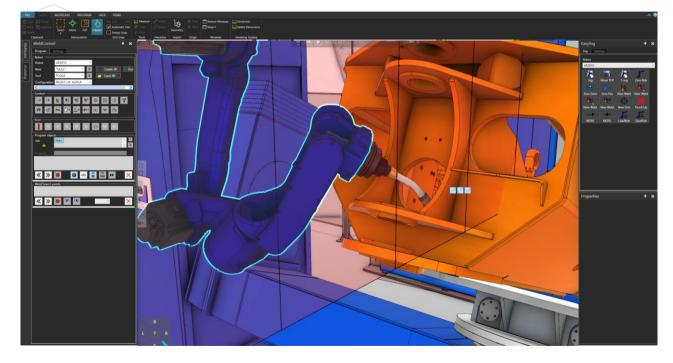


Copyright 2021 © Pemamek Oy Ltd.

OFFLINE WELD PATH CREATION - PEMA WELDCONTROL 300



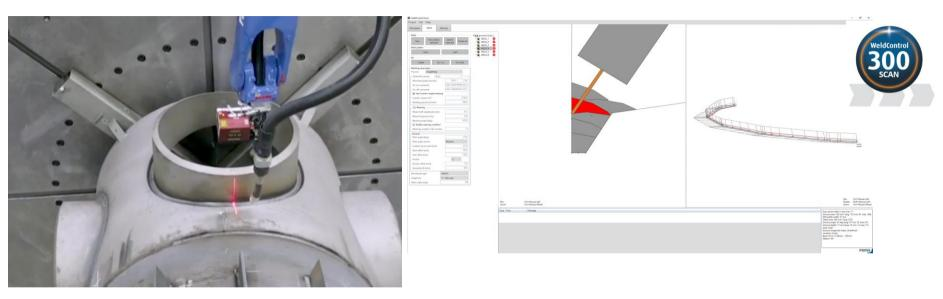
pema



- 1. 3D file imported
- 2. Weld paths created using
 - Copy, mirror and macro creation
 - Parametric path creation
 - Visual multi-layer weld tool
- Simulation of the production and collision checking
- Sending of weld path file to FMS/Line Manager

PEMA WELDCONTROL SCAN

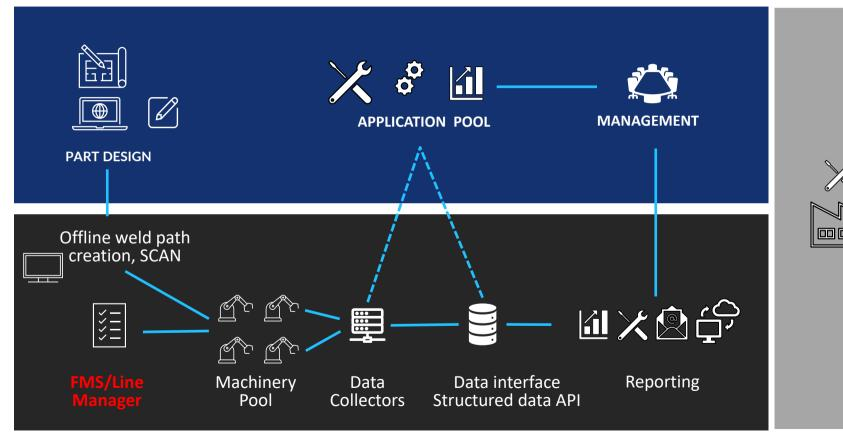




Adaptive multi-pass welding where groove geometry and groove area variates

- 1. Scan path is programmed like creating a weld in offline weld creation
- 2. Groove is scanned with the laser
- 3. Adaptive multi-pass weld pattern is generated/fitted
- 4. File is sent to FMS/Line Controller

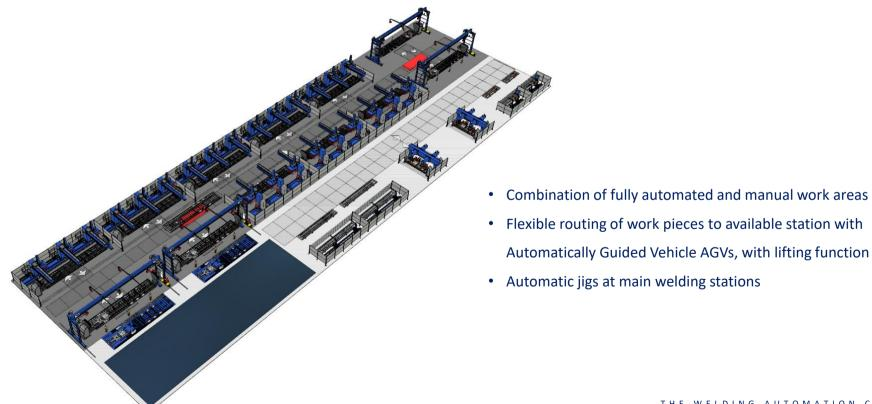




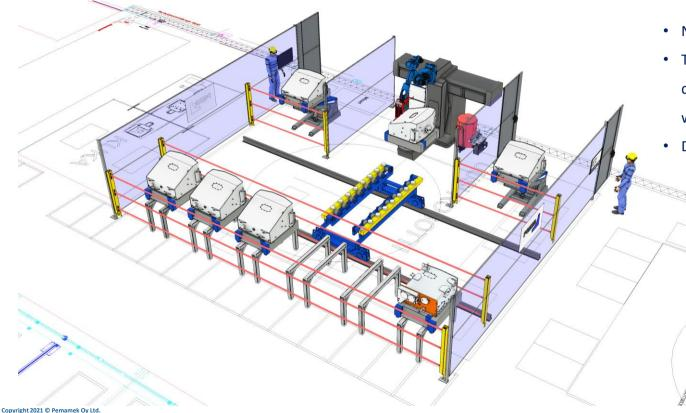
Copyright 2021 © Pemamek Oy Ltd.

FLEXIBLE MANUFACTURING SYSTEM - ROBOTIC WELDING OF TRAILER FRAMES





FLEXIBLE MANUFACTURING SYSTEM, WITH TWO CELLS FOR MANUAL WORK STAGES





- New product to any buffer slot
- Tack welding and intermediate steps done in manual welding cells, whereafter returned to buffer
- **De-coupled operation**

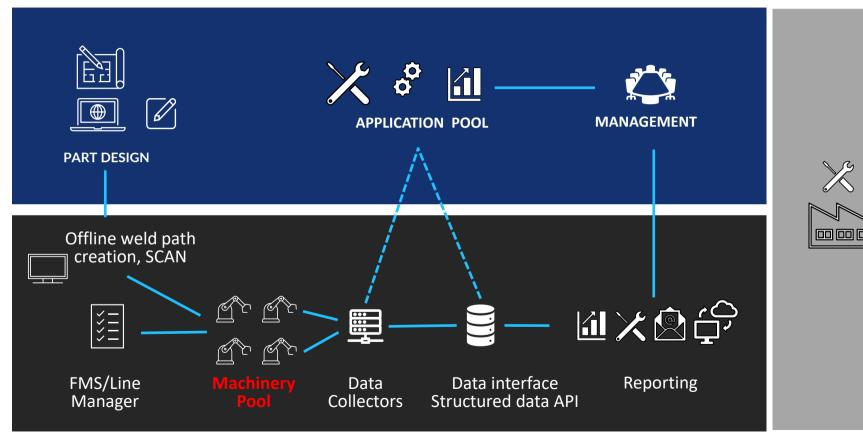
PEMA FLEXIBLE MANUFACTURING SYSTEM - FMS



- 1. Each workpiece introduced to the line gets is identifyer read by RFID, QR-code or similar
- SW provides data to transport system that deliveres workpiece to correct stations for processing as per product definition
- FMS tracks all work phases and provides info of the states of items on the line
- From layout view, operator can see oveview of line and check items from single stations / buffer positions







Copyright 2021 © Pemamek Oy Ltd.





Production line for excavator track frame.

Caterpillar Global Mining HMS GmbH, Germany

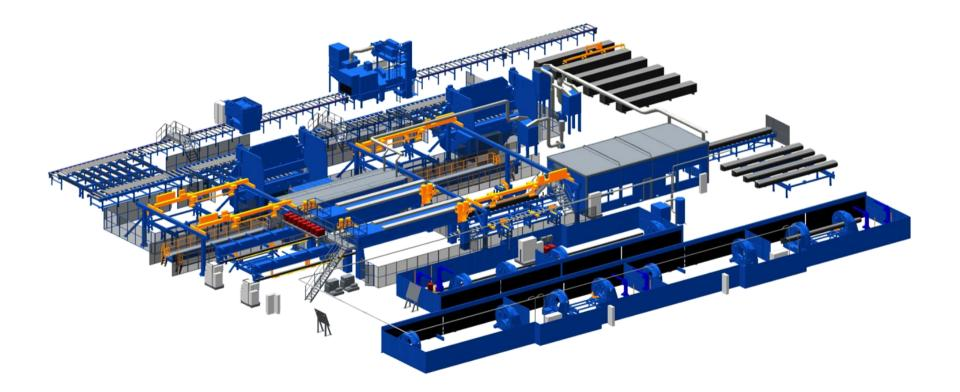
1000000



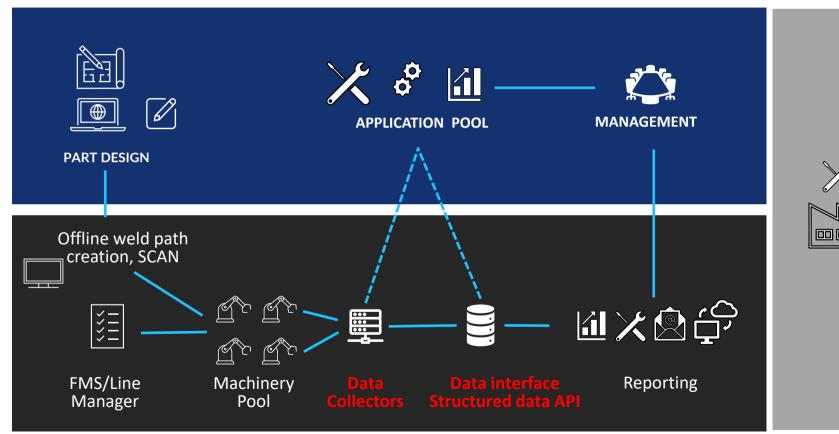


BOOM WELDING LINE





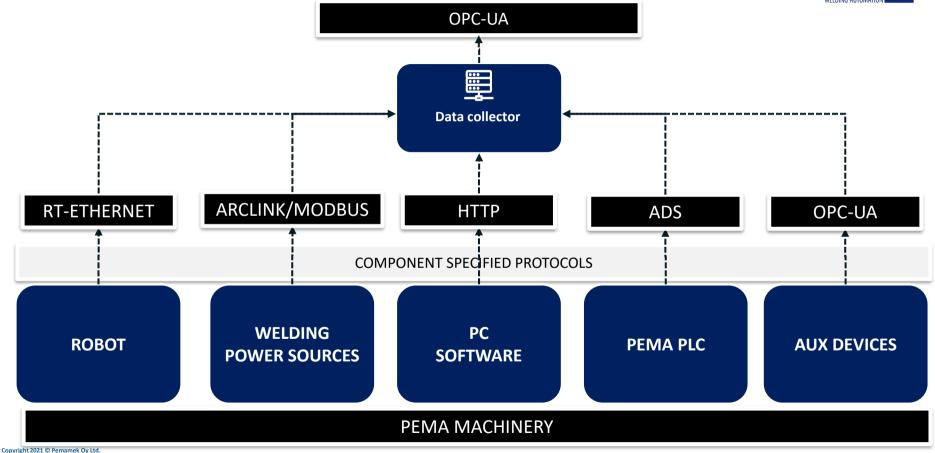




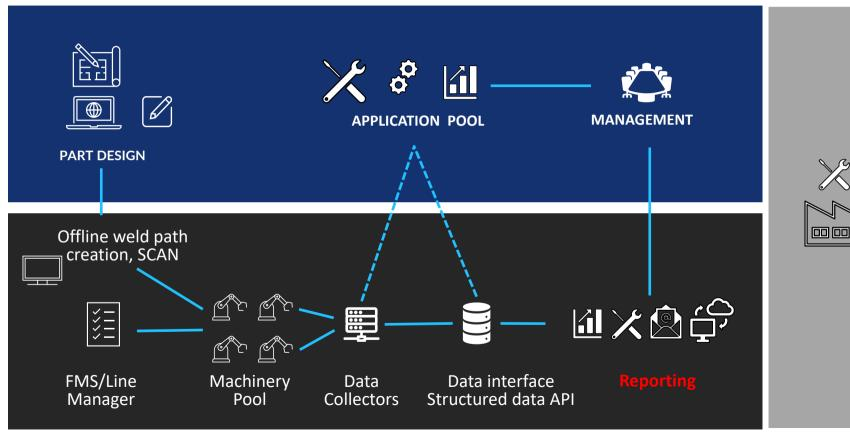
Copyright 2021 © Pemamek Oy Ltd.

PEMA DATA COLLECTOR





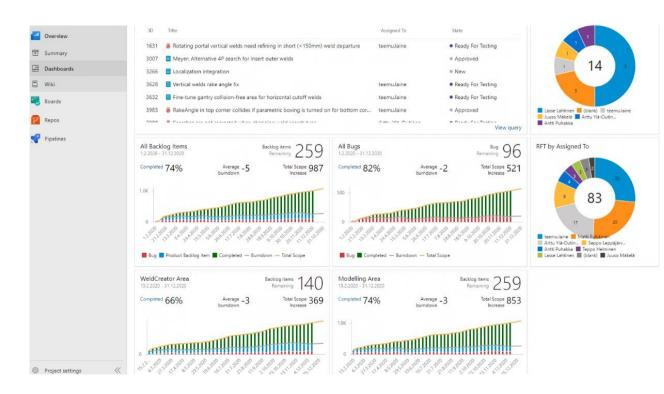




Copyright 2021 © Pemamek Oy Ltd.

REPORTING – CUSTOMIZED DASHBOARDS





- Productivity and efficiency monitoring
- Welding data
- Production and product tracking Traceability
- Utilization monitoring
- Maintenance
- Error diagnostics

Copyright 2021 © Pemamek Oy Ltd.

REPORTING - WELDING DATA



Time 20 WPS nro WPS name			12-02-06 16:00:20					
			2	Duration		13s		
			antti	Length		344mm		
PW	Procedure		CC Square Wave					
	Setpoints	CURRENT	VOLTAGE DC_OFFSET		BALANCE	FREQUENCY		
		900.0	29.0	0.0	50.0	40.0		
	Measurement	Current	Voltage	WFS	Heat Input	Deposition Rate		
1		745.2 A	31.7 V	2.4 m/min	0.9 kJ/mm	14.1 kg/h		
	Monitoring	Tolerance	Out Of Range Lo	Out Of Range Hi	Peak Lo	Peak Hi		
	CURRENT	5.0%	0.0s	0.0s	884.7	905.3		
_	VOLTAGE	5.0%	0.0s	0.0s	28.5	29.3		
PW	Procedure		CC Square Wave Twin					
	Setpoints	CURRENT	VOLTAGE	DC_OFFSET	EMPTY	EMPTY		
		850.0	33.5	0.0	0.0	0.0		
	Measurement	Current	Voltage	WFS	Heat Input	Deposition Rate		
2		741.6 A	32.5 V	2.3 m/min	1.0 kJ/mm) 4.9 kg/h		
	Monitoring	Tolerance	Out Of Range Lo	Out Of Range Hi	Peak Lo	Peak Hi		
	CURRENT	10.0%	0.0s	0.0s	842.4	864.8		
	VOLTAGE	10.0%	0.0s	0.0s	31.7	33.9		


Recognize potential product defects based on realized process parameters allowing areas for improvement to be identified and appropriate measures to be taken.



Heavy lifting fabrication

- Industry 4.0 -Connecting people and machines in stand alone manufacturing cells

HEAVY EQUIPMENT



CONNECTING PEOPLE AND MACHINES



Industry 4.0 - what it means for stand alone manufacturing cells



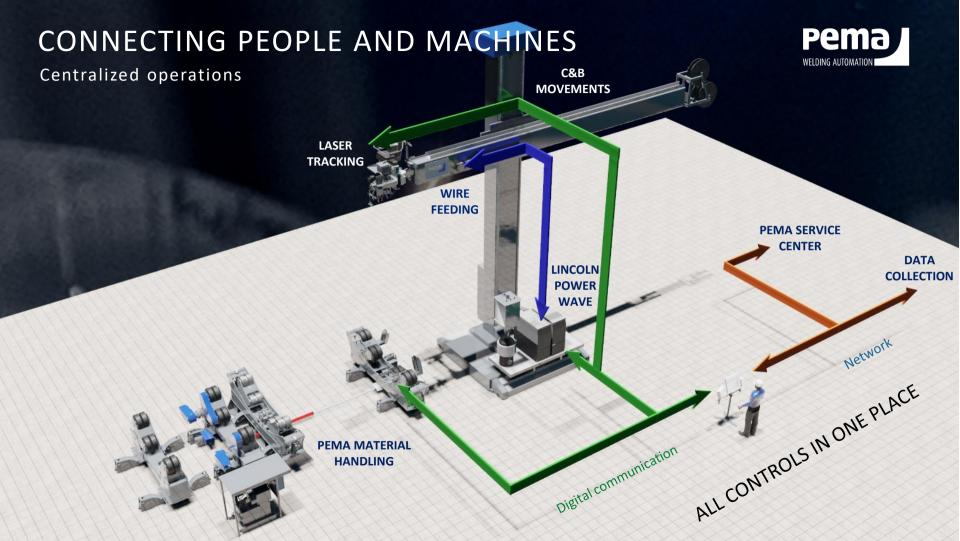
Full digital control over the entire automation



Numerous functions, One operator




Data monitoring, diagnostics & tracking



CONNECTING PEOPLE AND MACHINES - ROBOTIC CELL(S)








Copyright 2021 © Pemamek Oy Ltd

This document is confidential and can neither be copied nor communicated to any third person without written consent of Pemamek Oy Ltd. Any use of this document is subject to prior written permission of Pemamek Oy Ltd. Title to this document belongs to Pemamek Oy Ltd.

- Control panel integrates all functions of robotic cell(s) to one interface
- Remote connection to cell control through VPN
 - \rightarrow enabling effective robotic help desk support
- Run robot programs from touchscreen interface
- Job lists and job order for robot(s)
- Production data monitoring, faults, error codes and status, SMS-messages
- Back-up of robot co-ordinate info
- Yaskawa Remote Pendant –interface
- Web access to welding power source



A CONTRACTOR OF	0000113			P+5 E Renets Claret			
C saide	factor To on Nation -				1.0.000	-	
Ken	note Pri	ogrammi			3-321		L
10E	E017	DIDREAT	3132459	103	100		8
a E	J:80 004	JCE CONTENT: WISTER JCEP-2-JOE CONTROL DROUP: ET					
es: HLM	000	i arcon ar A NOVL V-10 5 arcon at)				
\#3(#3LE 5001	000	ie novu vuei 17 novu vuei	10.00				
enn Oto		ia eno					
SHEET 77							
		V: V.=0.78					_

THE WELDING AUTOMATION COMPANY.



Make More.

@PEMAWELDING



THE WELDING AUTOMATION COMPANY.

TTTT

VIII-A